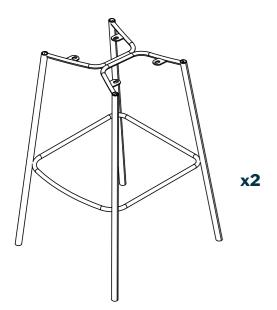

Tall Wave Side Chair









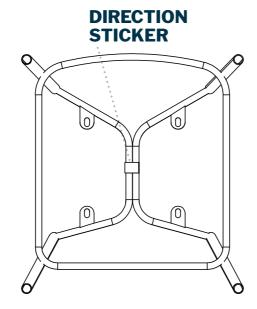
(M6) Screw (M6) Washer 10mm



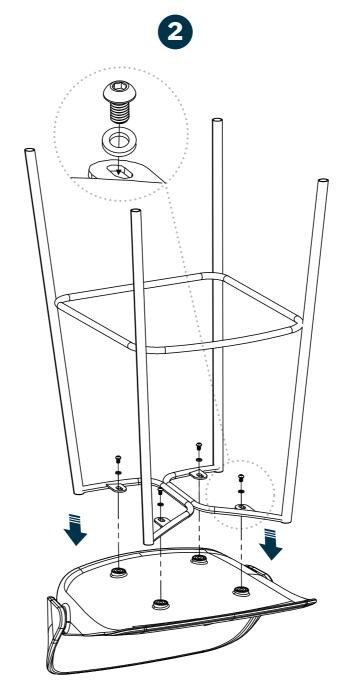
_____ x1

(4mm) Hex Key

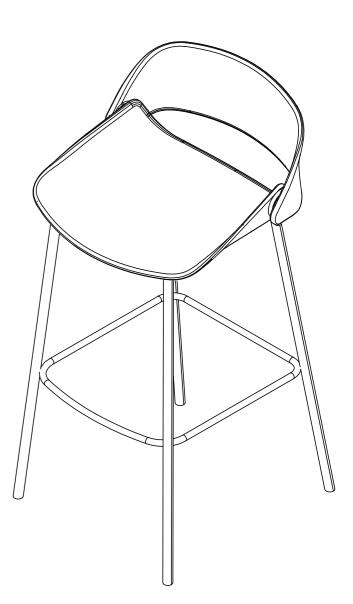
1



Position the seat with the front edge of the seat in the direction indicated on the sticker underneath the frame.



Use the hex key provided to securely tighten 4 screws and washers onto chair body.



(800) 207-2587



WARNING: To prevent injuries and product failure, do not use this chair for standing, climbing, or leaning. Do not use if the chair is damaged or incorrectly assembled.